

SERIES 70 10K PSI / 700 BAR / 7000 M SeaKing™ High-Pressure Subsea Connectors, Cables, and PBOF Assemblies

Cable assembly capabilities and accessories

TURNKEY OVERMOLDED AND REPAIRABLE CABLE ASSEMBLIES AND SPECIAL CONFIGURATIONS



Amber overmold test sample demonstrates Glenair's harshenvironment, high-pressure cable overmolding and cable termination expertise (no voids, 360° material adhesion and cosmetic perfection)



PLUG PRESSURE CAP (MATES WITH 700-006/007)



| Shell Size | Face Seal O-ring | Set Screw | Mating Torque |
|------------|---------------------|----------------|------------------|
| G | 015 | | 10 ft/lbs |
| K | 017 | | 12 ft/lbs |
| L | 019 | 4.40 | ft/lbs |
| М | 020 | 4-40 x 3/32 | 12 ft/lbs |
| 0 | 024 | 3/32 | 15 ft/lbs |
| Q | 028 | | 15 ft/lbs |
| R | 029 | | ft/lbs |

| Basic Part Number |
|----------------------|
| 709-002 |
| |

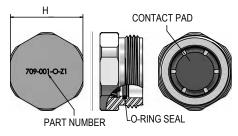
Plug Size -K

G, **K**, **L**, M,MO,P, Q, R See table

Body Material **-Z1 Z1** Stainless Steel TC Titanium Barrel and

Coupling Nut

RECEPTACLE PRESSURE CAP (MATES WITH 700-001)



| Plug Size | Hex H | Thread T (UN-2A) | O-Ring Size |
|-----------|---------------|------------------|-------------|
| G | .938 (23.83) | 15/16-12 | 2-014 |
| K | 1.063 (27.00) | 1 1/16-12 | 2-016 |
| L | 1.188 (30.18) | 1 3/16-12 | 2-018 |
| М | 1.313 (33.35) | 1 5/16-12 | 2-019 |
| 0 | 1.563 (39.70) | 1 9/16-12 | 2-023 |
| Q | 1.813 (46.05) | 1 13/16-12 | 2-028 |
| R | 1.938 (49.23) | 1 15/16-12 | 2-029 |



| Basic Part Number |
|-------------------|
| 709-001 |

Plug Size -0

G, K, L, M,M O, P, Q, R

| - Z 1 |
|---------------------|
| Z1 Stainless Steel* |
| TC Titanium |

Body Material

See table

*For sizes G through O: Type 316



SERIES 70 10K PSI / 700 BAR / 7000 M SeaKing™ High-Pressure Subsea

Connectors, Cables, and PBOF Assemblies

Tools and accessories

ANTI-CATHODIC DELAMINATION RING

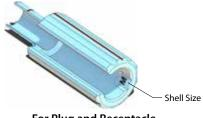


| Part # |
|-----------|
| 709-009-G |
| 709-009-K |
| 709-009-L |
| 709-009-M |
| 709-009-0 |
| 709-009-Q |
| 709-009-R |



Glenair.

INSERT INSTALLATION TOOL



For Plug and Receptacle

| Part # | Description |
|-----------|---|
| 709-004-G | Insert Installation Tool for shell size G |
| 709-004-K | Insert Installation Tool for shell size K |
| 709-004-L | Insert Installation Tool for shell size L |
| 709-004-M | Insert Installation Tool for shell size M |
| 709-004-O | Insert Installation Tool for shell size O |
| 709-004-Q | Insert Installation Tool for shell size Q |
| 709-004-R | Insert Installation Tool for shell size R |

O-RING KITS AND O-RING LUBRICATION GREASE



| Part # | O-Ring for Bulkhead Connector Receptacle |
|--------------|---|
| 709-005-07-G | O-Ring Kit for Size G |
| 709-005-07-K | O-Ring Kit for Size K |
| 709-005-07-M | O-Ring Kit for Size M |
| 709-005-07-O | O-Ring Kit for Size O |
| 709-005-07-Q | O-Ring Kit for Size Q |

| Part # | O-Ring for Cable Connector Plug |
|--------------|------------------------------------|
| 709-005-01-G | O-Ring Kit for Size G |
| 709-005-01-K | O-Ring Kit for Size K |
| 709-005-01-M | O-Ring Kit for Size M |
| 709-005-01-O | O-Ring Kit for Size O |
| 709-005-01-Q | O-Ring Kit for Size Q |

| Part # | O-Ring for Flange Connector Receptacle |
|--------------|--|
| 709-005-06-G | O-Ring Kit for Size G |
| 709-005-06-K | O-Ring Kit for Size K |
| 709-005-06-M | O-Ring Kit for Size M |
| 709-005-06-O | O-Ring Kit for Size O |
| 709-005-06-Q | O-Ring Kit for Size Q |

| Part # | Description |
|--------|--|
| 884-4 | Parker O-Lube O-Ring Grease, large 4 Oz. tube |
| 884-2 | Parker O-Lube O-Ring Grease, small 2 g packet |





SeaKingTM High-Pressure Subsea Connectors, Cables, and PBOF Assemblies

Tools and accessories

SPANNER WRENCH



| Part # | Description |
|-----------|---|
| 709-006-1 | Fits SeaKing™ accessory sizes G thru M. |

| Part # | Description | |
|------------|---|--|
| 709-006 -2 | Fits SeaKing™ accessory sizes O and up. | |

TORQUE WRENCH ADAPTORS



Small adaptor, order number 709-011-1 fits SeaKing accessory sizes G thru M.

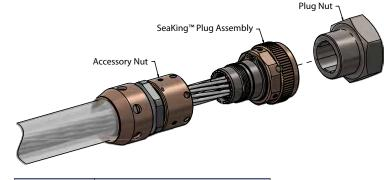
Large adaptor, order number 709-011-2 fits SeaKing accessory sizes O and up.

NOTES

- Each adaptor has a 3/8 square drive hole for adapting to a torque wrench.
- 2. Adaptors are made of 316 stainless steel.
- 3. Each adaptor has a delrin rotary pad to prevent from marring the accessory nut.

PLUG NUT





NOTES

- 1. The SeaKing™ plug nut is used when tightening the accessory nut onto the SeaKing™ plug assembly. The plug nut engages the plug barrel and a spanner wrench is used to tighten the accessory nut onto the back of the plug assembly
- 2. Plug is made of 303 stainless steel

| Part # | Description |
|-----------|---------------------------|
| 709-010-G | Plug Nut for shell size G |
| 709-010-K | Plug Nut for shell size K |
| 709-010-L | Plug Nut for shell size L |
| 709-010-M | Plug Nut for shell size M |
| 709-010-O | Plug Nut for shell size O |
| 709-010-Q | Plug Nut for shell size Q |
| 709-010-R | Plug Nut for shell size R |

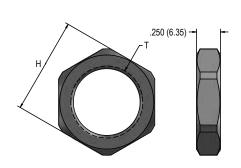


SERIES 70 10K PSI / 700 BAR / 7000 M SeaKingTM High-Pressure Subsea

Connectors, Cables, and PBOF Assemblies

Tools and accessories

REPLACEMENT HEX NUT FOR BULKHEAD CONNECTOR RECEPTACLE



| Shell Size | H ±.010 (0.25) | Т |
|---------------|-------------------|-----------------|
| G | .875 (22.23) | 5/8-24-UNEF-2B |
| K | 1.000 (25.40) | 3/4-20 UNEF -2B |
| L | 1.125 (28.58) | 7/8-20 UNEF-2B |
| М | 1.250 (31.75) | 1-20 UNEF -2B |
| 0 | 1.500 (38.10) | 1 1/8-16 UN-2B |
| Р | 1.625 (41.28) | 11/4-16 UN-2B |
| Q | 1.750 (44.45) | 13/8-16 UN-2B |
| R | 1.875 (47.63) | 1 1/2-16 UN-2B |

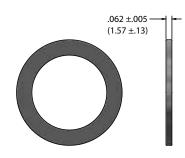
| Basic Part Number |
|----------------------|
| 709-012 |

Plug Size -O

Body Material -**Z1**

G, K, L, M, M, O, P, Q, R Z1 = Stainless Steel
TC = Titanium
BZ = Nickel
Aluminum Bronze

REPLACEMENT WASHER



| Basic Part |
|------------|
| Number |
| 709-013 |

Plug Size -O

G, K, L, M, M O, P, Q, R

-Z1

Z1 = Stainless Steel

TC = Titanium

BZ = Nickel Aluminum Bronze

Body

Material

SNAP RING PLIERS



| Part # | Description |
|---------|---|
| 709-008 | Snap Ring Pliers - consult factory for sizing |

BAND-MASTER ATS® MICRO BANDING TOOL AND BANDS



| Part # | Description |
|---------|--|
| 601-101 | Band-Master ATS® Micro Tool with Counter |
| 601-024 | Short Micro band, flat |
| 601-025 | Short Micro band, pre-coiled |
| 601-060 | Medium Micro band, flat |
| 601-061 | Medium Micro band, pre-coiled |
| 601-064 | Long Micro band, flat |
| 601-065 | Long Micro band, pre-coiled |
| | |

Weighs 1.3 lbs., and is designed for micro .120" width clamping bands in a tension range from 50 to 85 lbs. Calibrate at 80 lbs ± 3 lbs for most shield terminations. Tool and band should never be lubricated.

